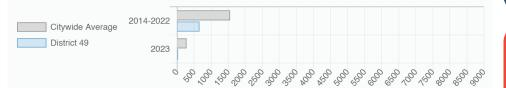
NEW YORK____________ HOUSINGCONFERENCE

KAMILLAH HANKS

NY City Council District 49 S@InnaVernikov

St. George-New Brighton, Tompkinsville-Stapleton-Clifton-Fox Hills, Rosebank-Shore Acres-Park Hill, West New Brighton-Silver Lake-Grymes Hill, Westerleigh-Castleton Corners, Port Richmond, Mariner's Harbor-Arlington-Graniteville, Snug Harbor, Todt Hill-Emerson Hill-Manor Heights, Fort Wadsworth

Affordable Housing Construction in District: 2014-2023

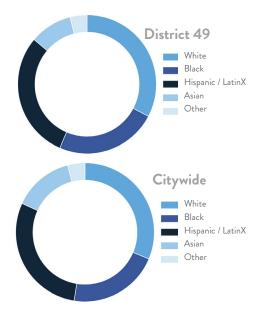


Every Neighborhood Must Do Its Part To Solve New York's Affordable Housing Crisis

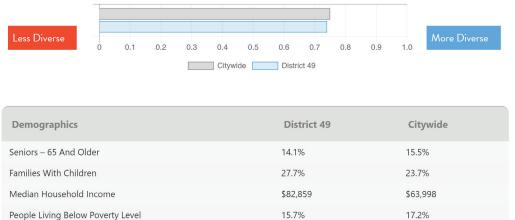
In New York City 500,000 households pay more than half their income in rent and 140,000 people were homeless while statewide New York has a shortage of 711,000 apartments affordable to very low-income households according to the most recent estimates.



Who lives in District 49?



Racial Diversity Index



What is the housing stock in District 49?

What are the housing needs in District 49?

Housing Need	District 49	Citywide Avg Per District
Rental Vacancy Rate	7.2%	3.6%
Rent Burdened Households	51.0%	49.6%
Severely Rent Burdened Households	27.6%	26.8%
Expiring Affordable Units 2024 – 2028	721	1,167
Percent Overcrowded	4.4%	5.3%
Code Violations Per 100 Units	14.6	22.8
NYCHA Capital Needs	\$1,936,435,065	\$1,554,897,315

Housing Stock	District 49	Citywide Avg Per District
NYCHA Units	3,546	3,206
Section 8 Units	2,901	3,149
Density: PPL Per Acre	20.8	44.7
Percent Homeowners	52.6%	32.9%
Percent Renters	47.4%	67.1%
Rent Regulated Units	6,900	18,837
Units In 1-4 Family Homes	75.1%	38.0%
Units In 5-19 Unit Buildings	5.1%	13.1%
Units In 20+ Unit Buildings	19.2%	48.7%
Housing Production	District 49	Citywide Average
Housing Units In 2022	60,892	72,381
New Housing Units In 2023	1,249	587
Housing Units In 2023	60,966	72,968
Increase In 2023	0.12%	0.79%

View the tracker at tracker.nyhc.org

thenyhc.org | @thenyhc

NEW YORK___________ HOUSINGCONFERENCE

KAMILLAH HANKS

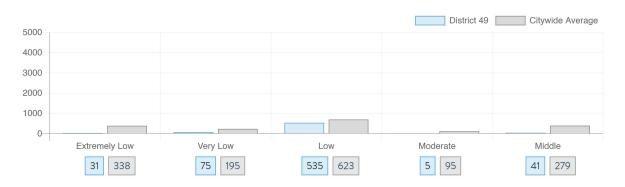
NY City Council District 49 S@InnaVernikov

St. George-New Brighton, Tompkinsville-Stapleton-Clifton-Fox Hills, Rosebank-Shore Acres-Park Hill, West New Brighton-Silver Lake-Grymes Hill, Westerleigh-Castleton Corners, Port Richmond, Mariner's Harbor-Arlington-Graniteville, Snug Harbor, Todt Hill-Emerson Hill-Manor Heights, Fort Wadsworth

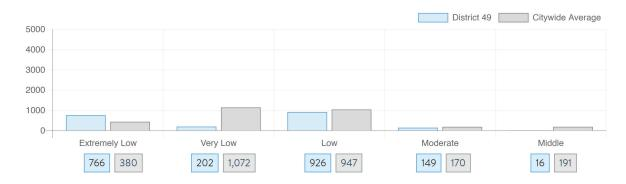
NYC

What affordable housing is being produced?

Affordable housing construction in district compared to Citywide average: 2014 - 2023



Affordable housing preserved in district: 2014 - 2023



Total affordable housing production in district: 2014 - 2023



View the tracker at tracker.nyhc.org

thenyhc.org | @thenyhc