NEW YORK___________ HOUSINGCONFERENCE

ADRIENNE ADAMS

NY City Council District 28 🐨 @NYCSpeakerAdams

South Ozone Park, Jamaica, South Jamaica, Baisley Park, Springfield Gardens (North)-Rochdale Village, Springfield Gardens (South)-Brookville

Affordable Housing Construction in District: 2014-2023

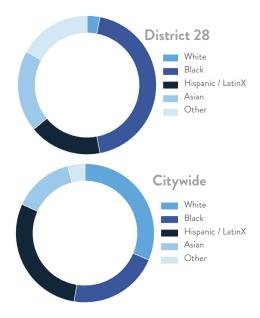


Every Neighborhood Must Do Its Part To Solve New York's Affordable Housing Crisis

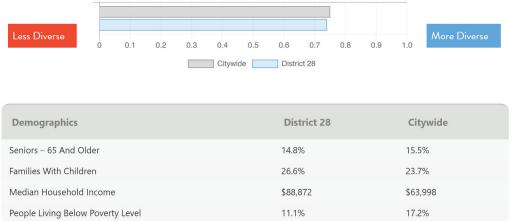
In New York City 500,000 households pay more than half their income in rent and 140,000 people were homeless while statewide New York has a shortage of 711,000 apartments affordable to very low-income households according to the most recent estimates.



Who lives in District 28?



Racial Diversity Index



What is the housing stock in District 28?

What are the housing needs in District 28?

Housing Need	District 28	Citywide Avg Per District
Rental Vacancy Rate	2.1%	3.6%
Rent Burdened Households	52.2%	49.6%
Severely Rent Burdened Households	29.0%	26.8%
Expiring Affordable Units 2024 – 2028	433	1,167
Percent Overcrowded	6.5%	5.3%
Code Violations Per 100 Units	9.5	22.8
NYCHA Capital Needs	\$740,162,226	\$1,554,897,315

Housing Stock	District 28	Citywide Avg Per District
NYCHA Units	1,434	3,206
Section 8 Units	1,103	3,149
Density: PPL Per Acre	44.8	44.7
Percent Homeowners	56.5%	32.9%
Percent Renters	43.5%	67.1%
Rent Regulated Units	10,000	18,837
Units In 1-4 Family Homes	82.1%	38.0%
Units In 5-19 Unit Buildings	2.7%	13.1%
Units In 20+ Unit Buildings	14.9%	48.7%
Housing Production	District 28	Citywide Average
Housing Units In 2022	55,437	72,381
New Housing Units In 2023	754	587
Housing Units In 2023	55,546	72,968
Increase In 2023	0.20%	0.79%

View the tracker at tracker.nyhc.org

thenyhc.org @thenyhc

NEW YORK___________ HOUSINGCONFERENCE

ADRIENNE ADAMS

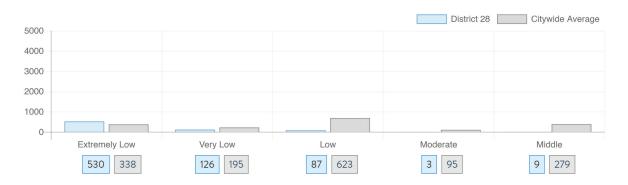
NY City Council District 28 SmallerAdams

South Ozone Park, Jamaica, South Jamaica, Baisley Park, Springfield Gardens (North)-Rochdale Village, Springfield Gardens (South)-Brookville



What affordable housing is being produced?

Affordable housing construction in district compared to Citywide average: 2014 - 2023



Affordable housing preserved in district: 2014 - 2023



Total affordable housing production in district: 2014 - 2023



View the tracker at tracker.nyhc.org

thenyhc.org | @thenyhc